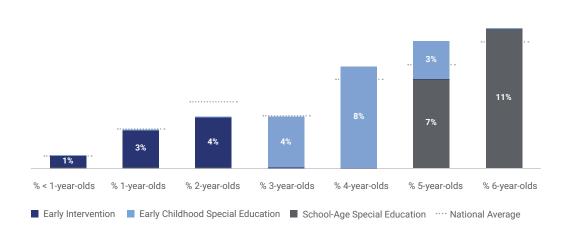
# **South Dakota**

Percentage of Children Age 0 to 6 years old Receiving Early Intervention or Special Education



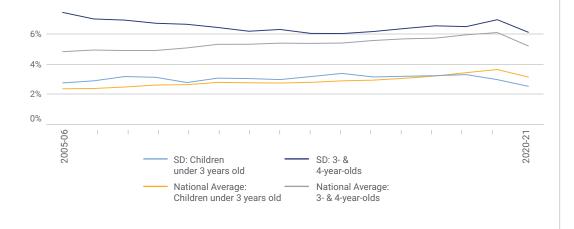


# IMPACTS OF COVID-19

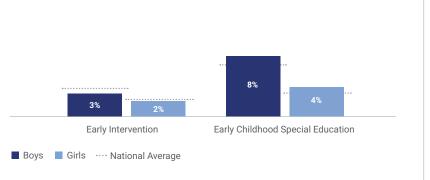
The Covid-19 pandemic significantly reduced young children's access to EI and ECSE. Black children suffered the largest decreases in access to ECSE. The pandemic also reduced the percentage of young children served in inclusive settings.

Learn more on <u>page 16</u> of this report.

# Percentage of Children Enrolled in Early Intervention and Early Childhood Special Education between 2005-2006 and 2020-2021



Percentage of Boys and Girls Receiving Early Intervention and Early Childhood Special Education Services



# SOUTH DAKOTA FAST FACTS

State uses developmental delay for Early Childhood Special Education eligibility



State uses "at-risk" for Early Intervention eligibility



State uses low birth weight as eligibility criteria for Early Intervention



State uses prematurity as eligibility criteria for Early Intervention



State bills private insurance for Early Intervention



State charges family fees for Early Intervention



Primary funding source for Early Intervention

Federal

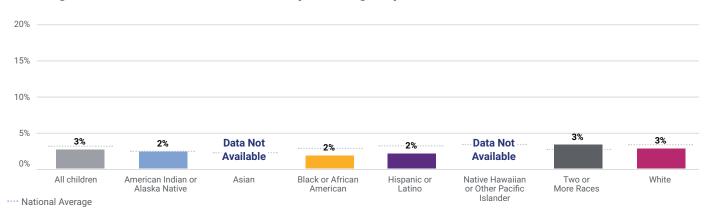


#### **RACE & ETHNICITY**

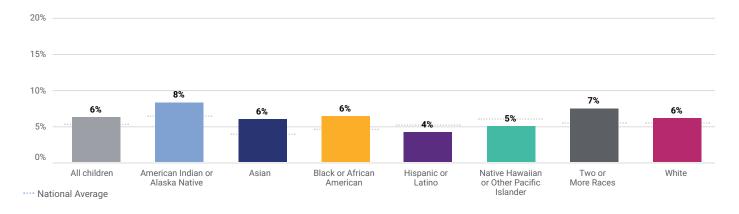
Black and Hispanic/Latino children are less likely to receive EI and ECSE than White children nationally and in many states.

Learn more on page 18 of this report.

### Percentage of Children within each Race/Ethnicity Receiving Early Intervention



# Percentage of Children within each Race/Ethnicity Receiving Early Childhood Special Education



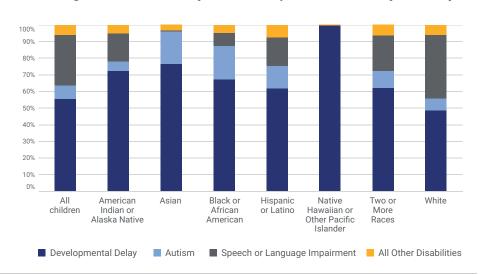


#### STATE VARIATION

Whether children's needs for EI and ECSE are met should not depend on their state's wealth. Yet, access varies inversely with state median income. Children in lower-income states tend to have lower enrollment rates in EI and ECSE than those in higher-income states.

Learn more on <u>page 22</u> of this report.

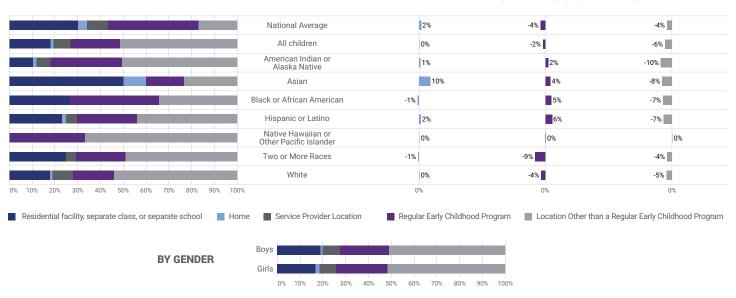
# Percentage of Children in Early Childhood Special Education by Disability



# Settings Where Children Received Early Childhood Special Education in Fall 2020

#### **BY RACE & ETHNICITY**

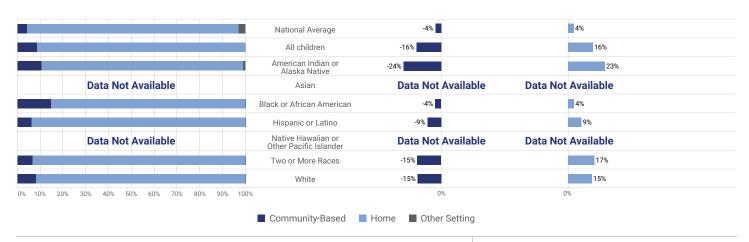
#### PERCENTAGE POINT CHANGES IN THREE SETTINGS FROM FALL 2019 TO FALL 2020



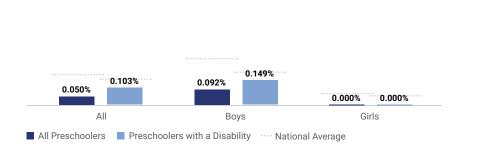
# **Settings Where Children Received Early Intervention in Fall 2020**

#### BY RACE & ETHNICITY

#### PERCENTAGE POINT CHANGES IN TWO SETTINGS FROM FALL 2019 TO FALL 2020



## Suspension of Preschoolers in Public Schools (2017-2018)



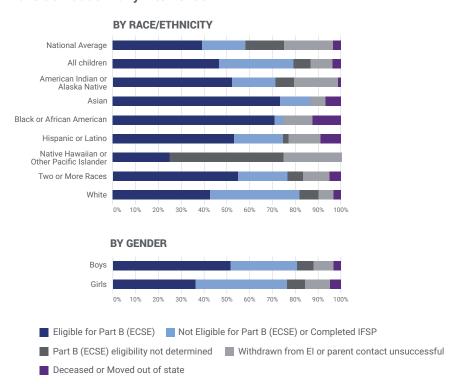


#### GENDER

Boys are more likely than girls to receive EI and ECSE – perhaps because boys are more likely to have disabilities, but potential overidentification of boys and under-identification of girls are concerns. Among children with a disability, boys are more than 3 times as likely as girls to be suspended from preschool programs in public schools, a practice that should be ended for all children.

Learn more on <u>page 20</u> of this report.

#### **Transition Out of Early Intervention**





#### STATE VARIATION

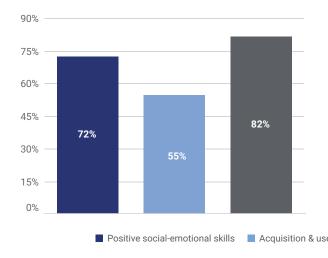
The state where a child lives strongly determines access to EI and ECSE services and whether those services are received alongside non-disabled peers. Some states provide services much more equitably than others. A national commission to address inequity in access to EI and ECSE should convene states for a national discussion of best policies and practice.

Learn more on page 22 of this report.

# **Children's Developmental Outcomes**

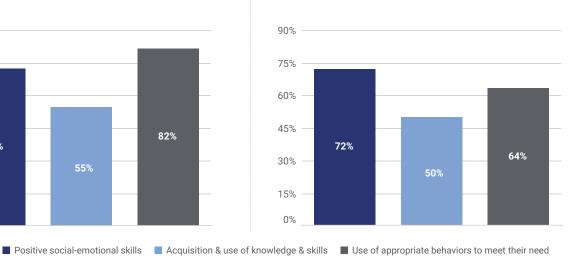
#### **EARLY INTERVENTION**

#### PERCENTAGE OF CHILDREN WITHIN AGE EXPECTATIONS **BY PROGRAM EXIT OR AGE 3**



#### EARLY CHILDHOOD SPECIAL EDUCATION

#### PERCENTAGE OF CHILDREN WITHIN AGE EXPECTATIONS BY PROGRAM EXIT OR AGE 6



Percentage of 3- & 4-yearolds with an IEP who **Attended State-Funded** Preschool

No State**funded** preschool Percentage of 3- & 4-yearolds with an IEP who **Attended Head Start**